### Shock-Safe Fuseholder, 5 x 20 mm, Slotted Cap, IP 40 / IP 65



Screw-on mounting from front side Slot horizontal



Closed fuseholder 5 x 20 mm slotted black Variant 2

# 250 VAC · 2.5 W / 10 A (VDE) · 250 VAC/DC · 10 A (UL/CSA)

See below:

**Approvals and Compliances** 

#### **Description**

Screw type fuse carrier

### **Unique Selling Proposition**

- Protection against water jets
- Compact design

#### Weblinks

pdf data sheet, html datasheet, General Product Information, Distributor-Stock-Check, Accessories, Detailed request for product, Microsite

<b>Technical Data</b>
Shock-Safe Categ

Shock-Safe Category	PC2
Fuse-Link	5 x 20 mm
Mounting	Panel mount, Front Side
Attachment	Fixing Nut
Terminal	Solder
Rated Voltage	250 VAC (VDE), 250 VAC/DC (UL/CSA)
Rated current	10A (VDE), 10A (UL/CSA)
Rated Power Acceptance IEC	2.5W / 10A @ Ta 23°C
	Admissible power acceptance at higher
	ambient temperature see derating cur-
	ves
Degree of Protection	IP40 / IP65
Protection Class	Suitable for appliances with protection
	class I acc. to IEC 61140
Admissible Ambient Temp.	-40 °C to 85 °C
Climatic Category	40/085/21 acc. to IEC 60068-1
Material: Socket	Thermoplastic, black, UL 94V-0
Material: Terminals	Copper alloy, tin-plated
Unit Weight	5.95 g
Storage Conditions	0°C to 60°C, max. 70% r.h.
Product Marking	5, Type, Rated Voltage, Rated current,
	Certification marks

Soldering Methods	Iron
	Soldering Profile
Solderability	350°C / 2 sec acc. to IEC 60068-2-20,
	Test Ta, method 2
Resistance to Soldering Heat	350°C / 10 sec acc. to IEC 60068-2-20,
	Test Tb, method 2
Contact Resistance	≤ 10 mΩ at 100 mA acc. to IEC
	60127-6
Dielectric Strength	> 3kV
	> 4 kV between live parts
	(50 Hz: 1 min)
Impulse Withstand Voltage	> 4 kV between live parts
	> 6 kV between live parts
Insulation Resistance	$> 10  \text{M}\Omega$ between live parts
	$> 100  \text{M}\Omega$ between live parts
	(500 VDC: 1 min)
Overvoltage Category	III acc. to IEC 60664-1
Pollution Degree	3 acc. to IEC 60664-1
Admissible Torque on Fixing	max 1.2 Nm
Nut	
Panel Thickness	max 6mm

# **Approvals and Compliances**

Detailed information on product approvals, code requirements, usage instructions and detailed test conditions can be looked up in Details about Approvals

SCHURTER products are designed for use in industrial environments. They have approvals from independent testing bodies according to national and international standards. Products with specific characteristics and requirements such as required in the automotive sector according to IATF 16949, medical technology according to ISO 13485 or in the aerospace industry can be offered exclusively with customer-specific, individual agreements by SCHURTER.

## **Approvals**

The approval mark is used by the testing authorities to certify compliance with the safety requirements placed on electronic products. Approval Reference Type: FIO

Approval Logo	Certificates	Certification Body	Description
© <sup>V</sup> E	VDE Approvals	VDE	VDE Certificate Number: 133472
c <b>AL</b> °us	UL Approvals	UL	UR File Number: E39328

# **Product standards**

Product standards that are referenced

Or	ganization	Design	Standard	Description
<u>IEC</u>	•	Designed according to	IEC 60127-6	Miniature fuses. Part 6. Fuse-holders for miniature fuse-links
(Ji	)	Designed according to	UL 4248-1	Industrial Control Equipment
(1	CSA Group	Designed according to	CSA C22.2 no. 4248.1	Industrial Control Equipment

## **Application standards**

Application standards where the product can be used

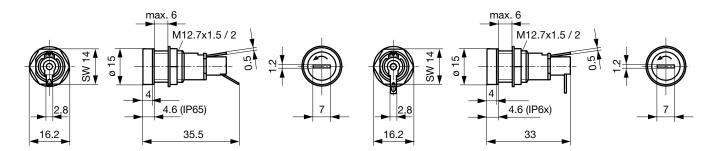
Organization	Design	Standard	Description
<u>IEC</u>	Suitable for applications acc.	IEC/UL 62368-1	Audio/video, information and communication technology equipment - Part 1: Safety requirements
<u>IEC</u>	Suitable for applications acc.	IEC 60335-1	Safety of electrical appliances for household and similar purposes. Meets the requirements for appliances in unattended use. This includes the enhanced requirements of glow wire tests acc. to IEC 60695-2-11 or -12 & -13.

# Compliances

The product complies with following Guide Lines

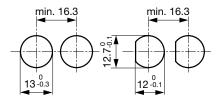
	9		
Identification	Details	Initiator	Description
C€	CE declaration of conformity	SCHURTER AG	The CE marking declares that the product complies with the applicable requirements laid down in the harmonisation of Community legislation on its affixing in accordance with EU Regulation 765/2008.
UK CA	UKCA declaration of conformity	SCHURTER AG	The UKCA marking declares that the product complies with the applicable requirements laid down in the British Amendment of Regulation (EC) 765/2008.
RoHS	RoHS	SCHURTER AG	Directive RoHS 2011/65/EU, Amendment (EU) 2015/863
50	China RoHS	SCHURTER AG	The law SJ / T 11363-2006 (China RoHS) has been in force since 1 March 2007. It is similar to the EU directive RoHS.
REACH	REACH	SCHURTER AG	On 1 June 2007, Regulation (EC) No 1907/2006 on the Registration, Evaluation, Authorization and Restriction of Chemicals 1 (abbreviated as "REACH") entered into force.
00	White Paper Glow wire test	SCHURTER AG	Meets the requirements of IEC 60335-1 for appliances in unattended use. This includes the enhanced requirements of glow wire tests acc. to IEC 60695-2-11 or -12 &-13.

# **Dimension [mm]** 35.5 mm



Variants 0031.1361 and 0031.1381

Variants 0031.1363 and 0031.1383

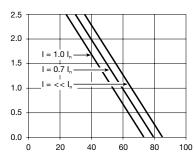


Mounting holes

# **Derating Curves**

acc. to IEC





Ambient air temperature Ta  $^{\circ}\text{C}$ 

## **All Variants**

Holder	Сар	Terminal	Position End-Terminal	Degree of Pro- tection	Order Number	_
•	slotted	Solder	30° to Fuse Axis	IP65	0031.1361	
•	slotted	Solder	90° to Fuse Axis	IP65	0031.1363	
•	slotted	Solder	30° to Fuse Axis	IP40	0031.1381	
•	slotted	Solder	90° to Fuse Axis	IP40	0031.1383	

Most Popular.

Availability for all products can be searched real-time: https://www.schurter.com/en/info-center/support-tools/stock-check-distributors

Quick-Connect Terminals on Request

**Packaging Unit** 

Bulk (100 pcs.)

### **Accessories**

#### Description



Nut\_for\_fuse\_holder Mounting accessories for fuse holder



Designation\_plates\_for\_fuse\_holders Marking plate for Fuseholders

The specifications, descriptions and illustrations indicated in this document are based on current information. All content is subject to modifications and amendments. Information furnished is believed to be accurate and reliable. However, users should independently evaluate the suitability and test each product selected for their own applications.